

Dear Students

It's summer time! While you and your family are enjoying the much needed quality time, morning with no alarm clocks and may be even some night with not set bedtime.

Dear parents

Summer Vacation is a time to exhilarate and rejuvenate oneself... It's a break from alarm clocks, all the hustle-bustle of the daily routine. It's time for fun, frolic, going for morning walks with family, playing, stay safe and watching your favorite shows and movies. Being parent, it is the responsibility of a person to give the maximum time of his life to his/her chila for giving the best upbringing. Summer Vacation is the best duration to develop a bond of love with your child. So have fun with your ward by sparing your precious time with them.

Here is a list of suggested activities which you can enjoy with your child.

- *Have breakfast, lunch and dinner together.*
- Teach them the table etiquettes.
- ***** *Take help in the kitchen in household chores.*
- ✤ Make them close to their grandparents.
- Share bedtime stories with them.
- ◆ *Play*, *watch T.V. and have fun.*
- Advice them to have plenty of water and healthy food.

Take care of few more points-

1- Make only one all in one copy (II- V) for holiday homework of all the subjects.


2- Focus to enhance the skills of writing, reading, multiple tables.

3- Write name, class, section, father's name and mobile numbers on your holiday homework.

4- Pack your holiday homework and activities in a carry bag and submit the Holiday Homework according to the given schedule-

27th June 2022 – Classes VI to VIII 28th June 2023 – Classes II to V







1- Do comprehension (Enid Blyton) given on p. no 155 in English Grammar book.

- 2- Write 20 verbs with its forms in English Grammar Notebook
- 3- Make a parts of speech tree in English Grammar Notebook.
- 4- Write the synonyms and antonyms of the following words in your English Grammar Notebook.

a) authentic	b) Optimist	c) Marvelous	d) hazy	e) willful
f) haughty	g) vield	h) infringe	i) manifest	i) Zest

5- Write a paragraph of 80 words on the topic given below. (In Holiday Homework Notebook) How I spent My summer vacations.

Activity Work

1-Cut ten headlines from English News paper and Paste on a A4 sheet to make a news collage.

2- Travel Blog:

Prepare a Travel Blog by pasting a picture of your summer vacation's travel destination and write your experience in a paragraph of 80 words.



Do in Holiday Homework Notebook

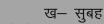
1— निम्न शब्दों में से संयुक्त व्यंजन , द्वित्व व्यंजन , अतिरिक्त व्यंजन वाले शब्द छाँटकर लिखिए कक्षा , गाड़ी , गन्ना , छात्रा , गोलगप्पा , साड़ी , मच्छर , बाढ़ , पढ़ना श्रम ,


संयुक्त व्यंजन	द्वित्व व्यंजन	अतिरिक्त व्यंजन

2- नीचे दिए गए शब्द जाल में से विलोम ढूँढकर लिखिए-

क	च्चा	पा	ता	ल	रा
दि	न	ড	त्त	र	त
अ	प	आ	स्	ग	ਚ
मी	शा	का	ब	री	क्षि
र	म	হা	ट	ष	ण

क– आकाश





घ– अमीर

ड– उत्तर

3 – निम्न चित्रो को देखकर अनुस्वार , अनुनासिक शब्द लिखिए।











4–Do pg no 107 in book (Hindi Grammar) 5–अन्न के बारे में on pg no 177 do in Hindi Reader Note book. क– तिल का किन – किन रूपो में इस्तेमाल किया जाता है? लिखिए। ख– किन – किन चीजो से तेल बनता है? पता करके लिखिए।

6— 'विश्व पर्यावरण दिवस' पर अपने घर में एक पौधा लगाइए तथा पौधा लगाते हुए अपना अनुभव तथा पौधे का चित्र तथा उससे प्राप्त होने वाले लाभ कॉपी में लिखिए।





Prepare an innovative working model related to any science topic of your choice. Do in Holiday Homework Note book:

Find out any two customs or traditions that are being followed in your family for many years. Ask your grandparents about the reasons behind them.

Name four of your favourite leisure (relaxation) time activities. Give reasons why you like them.

Observation based

Collect information on Indian movies that are based on any sport. Give a brief description about that sport also. [Any 3 movies required]

- Name of the movie
- Name of the sport
- Name of the actor and actress
- Rules of the sports
- Something interesting about the movie

Do it in your holiday homework notebook.



Learning work: Learn multiple tables 2 to 22.

Activity work: (Holiday Homework N.B.)

Q1- Write the population of given states and then write the number names and expanded form of each populations in ascending as well descending order.

	Population	Number Names	Expanded form		
i) Uttarakhand	l ii) Uttar Pradesh	iii) Punjab	iv) Bihar	v) Rajasthan	
Ascending order:					
Descending order:					
Q2- Family Database:-					
Write the Age, Weight, Height, Date of birth of all your family members.					
Family Memb	er Age	Weight	Height	Date of Birth	

Book work:

Do mental maths and worksheet of Ch-2 and Puzzle given on pg no 28 in your maths book.



Create a chart using appropriate pictures to represent the generations of computers on a timeline.
Create a chart to show different text formatting features of word.

A- Shortcut Keys

1- To open a new document	
2- To save a document	
3- To open a document	
4- To print a document	

B- Mark on the types of output each device produces.

Devices	Text	Graphic	Audio	Video
Monitor				
LCD Projector				
Speakers				
Head phone				

C- Solve worksheet given on page no 54. (Book work)



Holiday Homework

Q1- Make a chart on 5 medicinal plants and their uses.

Do in Holiday Homework Notebook

Q1- Paste the pictures of any 5 famous monuments of Delhi and write 5 lines on each in G.K. Notebook. Q2- Current Affairs.

- a) Which is the deepest ocean in the world?
- b) Which planet has giant red spot?
- c) How much of the earth is covered with water?
- d) Which country is known as the land of rising sun?
- e) Which is the largest epic in the world?
- f) Where were the first commonwealth games held?
- g) Which is the highest civilian award in India?
- h) Who has the right to transfer to any case anywhere in India?
- i) Which animal has been sent to space?
- j) Which ocean lies between Africa and America?

Book Work: Do Ch-13and 15



Book: Do pg no 26 & 30 in book. Activity: Make a Home nameplate using plywood board & clay. Or

Make a news paper owl.



https://youtu.be/SDhmvp4HCXc https://youtu.be/C_w3VTDENMM

Conversation:

Learn the story – The Slave and the Lion

The Slave and the Lion

During the days of slavery, there lived a very hard-working slave. One day, to gain freedom, he ran away from his master's house. As he passed a forest, he saw a lion roaring with pain, for a huge thorn had pierced his paw. The slave felt sorry for the lion and took out the thorn gently. The grateful lion licked the slave's hand. But just then, both of them were captured by the soldiers. The king ordered, "Let the runaway slave be thrown in front of a hungry lion." But when the slave was thrown in front of the lion, the lion licked him and quietly sat beside him. The amazed king asked the slave, "What is all this!" The slave replied, "Sir, I had helped this lion when he was in distress." He told the king everything. The king pardoned the slave. The lion was also freed and sent to the forest.

Moral: A kind deed always pays.

Situation based question: (If it will happen)

Q1- Plant a tree on a public place by taking the permission of people living in neighborhood and discuss the merits of planting trees with 5 individuals and write the names of the people and the knowledge you have gained from them.

